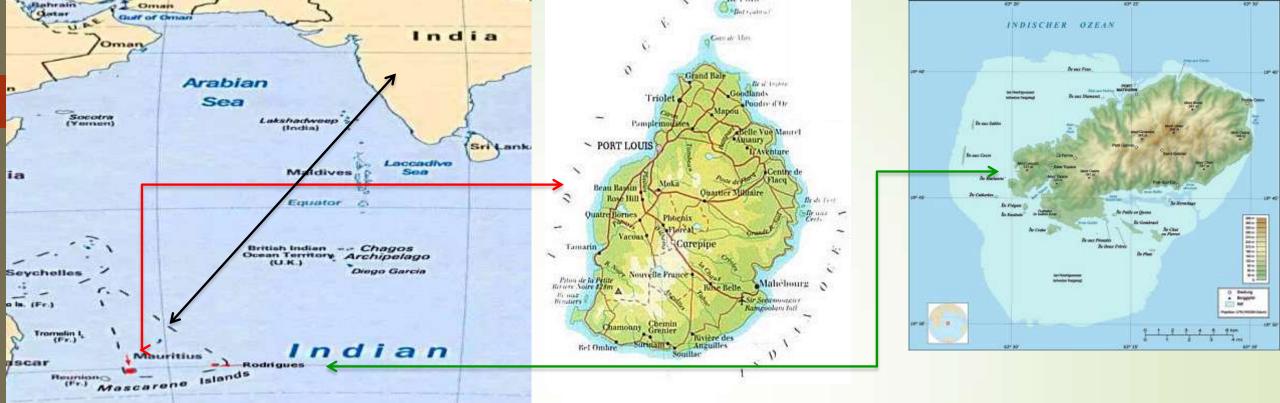


#### THE MAURITIAN EXPERIENCE

M.I. Abdool Rahman

**Electoral Commissioner** 



#### Mauritius & Rodrigues are located on the South West of India

Mauritius is divided into 20 constituencies - The island of Rodrigues is the 21st Constituency

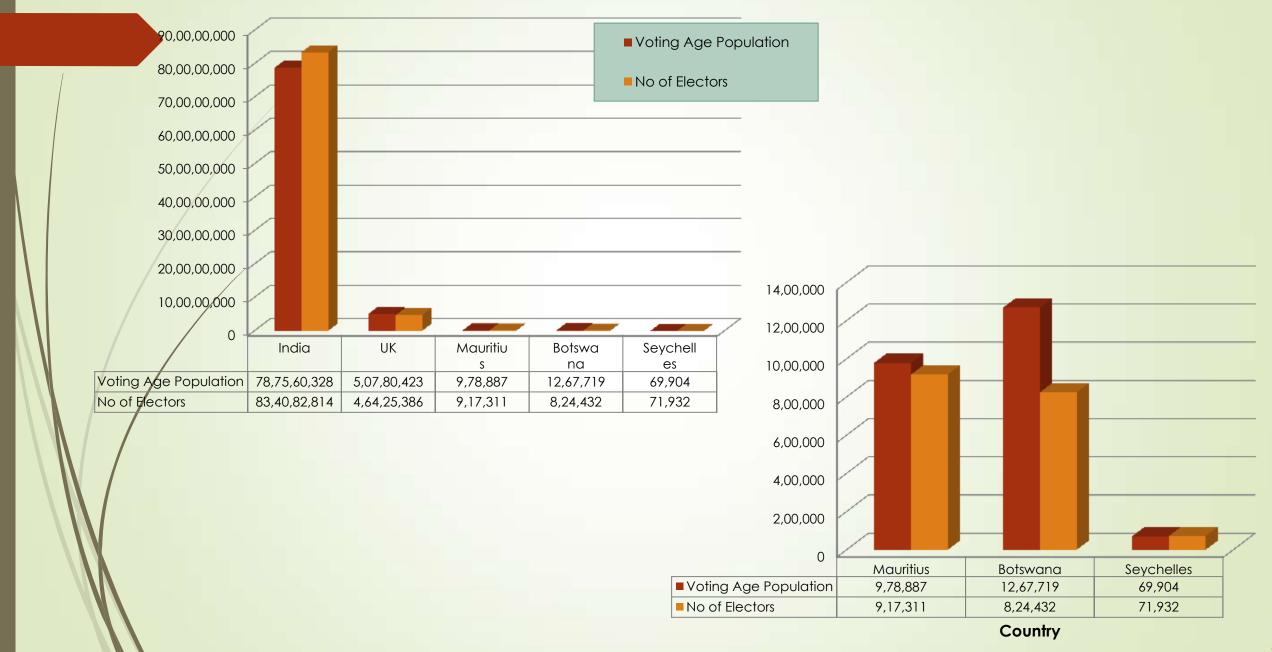
<u>Mauritius</u>		Rodrigues
Surface area - 2,040 km <sup>2</sup>	-	$108 \text{ km}^2$
Population – 1,265 m	-	41,700
Hindu, Muslim, Chinese & Creole		
No of Registered electors - 888,514	-	28,797

## Mauritius. Indian Ocean

The official languages are English and French but

Bhojpuri is spoken mainly in the rural areas

# Comparative Figures – Population and Electors



#### Information and communication devices in Mauritius

Radio and Television







Mobile phones



Computer based devices



The internet





#### ICT in Mauritius

▶ 1976 – free education in Mauritius

literacy in Mauritius – 90 %

ICT literacy – 83%

Access to telephone and radio – 92 %

Election year	Main Parties/Alliances	Winning party/Alliance	Change in Govt.
1967	Independence Party (39) PMSD (21)	Independence Party (39)	
1976	MMM (30) Independence Party (25) PMSD (7)	Independence party (25) & PMSD (7)	No
1982	<ol> <li>Alliance MMM-PSM (60)</li> <li>Parti de L'Alliance National (PAN) (0)</li> </ol>	Alliance MMM-PSM (60)	YES
1983	MMM (19) MSM/PTR (37) PMSD (4)	MSM/PTR (37)	YES
1987	L'Union MMM-MTD-FTS (21) Alliance MSM-Mauritius Labour Party (35) PMSD (4)	Alliance MSM-Mauritius Labour Party (35)	NO
1991	Alliance MSM-MMM (57) Alliance PTR/PMSD (3)	Alliance MSM-MMM (57)	YES
1995	Alliance PTR-MMM (60) Alliance MSM-RMM (0)	Alliance PTR-MMM (60)	YES
2000	Alliance MSM-MMM (54) Alliance PTR-PMXD (6)	Alliance MSM-MMM (54)	YES
2005	Alliance MSM/MMM (22) Alliance Sociale (38)	Alliance Sociale (38)	YES
2010	Alliance MMM-UN-MMSD (18) Alliance PTR-PMSD-MSM (41)	Alliance PTR-PMSD-MSM (41)	NO
2014	L'Alliance Lepep (47) Alliance PTR/MMM (41)	L'Alliance Lepep (47)	YES

As soon as the writs of election are issued by the President of the Republic our EMB engages in a series of interaction with political parties and candidates at each and every step of the election process

### ELECTION CALENDAR IN A NUTSHELL

Writs of election issued by the President of the Republic for the 21 constituencies

Largest constituency – 62,260 registered electors Smallest constituency – 21,763 registered electors

- Notice of election at Nomination Centres
- Application for registration of Political Parties and Party alliances
  [71 registered political parties and 3 party alliances]
- Approval of symbols of identification allocated to political parties and candidates
- > Printing of ballot papers at the Government Printing Office
- > Election Day
- > Counting

#### **Publicity spots**

Mauritius is divided into 20 Constituencies, Rodrigues being the 21st Constituency

National Assembly Elections – vote for 3 candidates per constituency

Municipal Council Elections – vote for 4 candidates per Ward

Village Council Elections - Vote for 9 candidates per village

Rodrigues Regional Assembly Election - vote for 2 candidates per Local Region (6 Local Regions + PR System)

One (1) Municipal City Council (8 wards)

Four (4) Municipal Town Councils (22 wards)

Seven (7) District Councils (130 Village Councils)

- <u>Canvass 2014</u> Registration of electors for a fortnight in January
- **■** How to vote

#### **❖** Proof of identity −

✓ Production of proof during NAE 2014

✓ New ID Card - 85.5 %

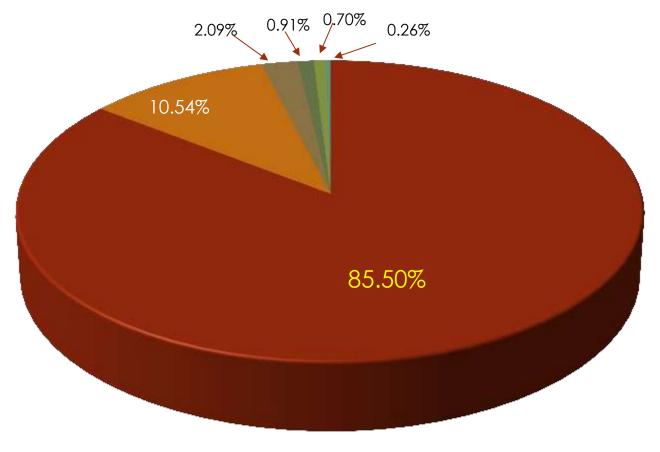
✓ Old ID Card - 10.54 %

✓ Bus Pass - 2.09%

✓ Driving Licence - 0.91 %

✓ Passport - 0.7 %

✓ No proof - 0.26 %



- **❖** SNVR
- Hours of Poll

## Percentage of voters during last NAE

Year – National Assembly Elections	% of voters	% of invalid votes
2000	81.1	1.08
2005	80.4	0.89
2010	78.2	0.84
2014	74.1	1.13

There is no one interaction that is a magic wand for voter turnout, as there are many factors that can influence voter turnouts

\* Technology will not change human behaviour but it is believed that it is a powerful tool to facilitate human behaviour in any process.

